

Q4 2022

Wage Report -Tampa, FL

Created by WagePage in partnership with Upshift



Labor markets from the birds eye - foreword on O4

Q4 was the end of an unstable year for the **Employers** force. searched sustainable and predictable staffing models as the post-pandemic labor shortages raged. Simultaneously, employees searched for flexibility, whether that meant work-fromhome or adjusted scheduling. The one thing that transcended both sides was the need for reliability in returning employees and in income.

The largest hurdle for hiring managers has been the identification of skilled workers. The simple availability of people is no longer the leading indicator of success. Navigating the skill shortages has been no easy task. More and more hiring managers are creating flexibility in their schedules to accommodate a more transient workforce and are using higher-level employee engagement strategies with contract labor.

Employees are testing the waters of new employment opportunities at a higher rate than has been seen in a decade. More than half of job seekers are trying new positions and industries before making a switch. When surveyed, a high percentage of active job seekers stated that being able to work through and for multiple employers as a way to increase job knowledge and increase longterm employability.


We expect 2023 to be a sense of "equalization" in the labor market. Employers will need to engage at a higher level and job seekers will give up some level of flexibility for stability. Employers will look for individual procured applicants as a way to target skilled candidates and employees will look for opportunities that will allow them a sense of belonging and work-life balance.



- Matt Gorman, Executive VP at Upshift

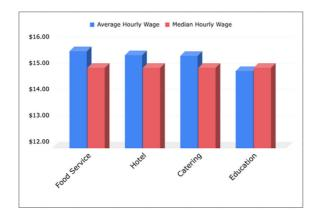






Overview of industries

Industry	Average Hourly Wage	Median Hourly Wage
Food Service	\$15.63	\$15.00
Hotel	\$15.48	\$15.00
Catering	\$15.46	\$15.00
Education	\$14.88	\$15.00



Industries we collected data for

We were able to collect data on the following industries: Education, Catering, Food Service, and Hotel.

Highest and lowest wages

Average Hourly Wages range between \$14.88 and \$15.63, with the lowest wages being paid in the Education sector and the highest wages in Food Service.

Average and median differences

Average Hourly Wages and Median Hourly Wages were close in most of the industries, with Average Wages being slightly higher than the Median. It signifies that certain positions in those sectors were significantly higher paid than the market benchmark.

Highest paid industries









Overview of hourly wages per job type

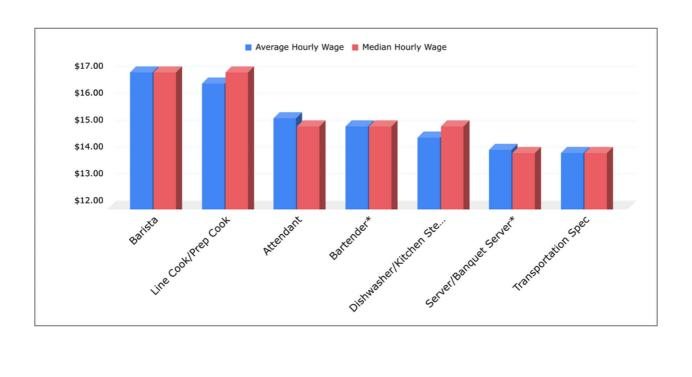
Job Type	Average Hourly Wage	Median Hourly Wage
Barista	\$17.00	\$17.00
Line Cook/Prep Cook	\$16.58	\$17.00
Attendant	\$15.30	\$15.00
Bartender*	\$15.00	\$15.00
Dishwasher/Kitchen Steward	\$14.58	\$15.00
Server/Banquet Server*	\$14.12	\$14.00
Transportation Spec	\$14.00	\$14.00

Positions we collected data for

We were able to collect data on a wide array of positions, with Transportation Spec being the lowest paid position with an average of \$14.00 paid per hour of work, and the Barista position being the highest paid, with \$17.00 on average.

Average and Median differences

Average Hourly Wages and Median Hourly Wages were close in all job types, which means employers are matching market wages closely most of the time.



Highest paid jobs



Barista \$17/hr on average



Line Cook/
Prep Cook
\$16.58/hr on average





^{*} presented wages are non-tipped



Conclusions

After viewing the Industry and Job Type Average and Median Hourly Wages, we can conclude the following for the Tampa FL, market in Q4 2022:

- The industry with the highest hourly wages was Food Service, with Median Hourly Wages sitting at \$15.00.
- The industry with the lowest hourly wages is Education, with Median Hourly Wages sitting at \$15.00.
- The highest-paid job in the market was Barista, with a \$17.00 dollar average being paid per hour
- The lowest-paid jobs in the market were Transportation Spec, with a median wage of \$14.00/hr.

Summary

The best-paid jobs in Q4 2022 were in the Food Service, Hotel and Catering sectors, with Barista, Line Cook/Prep Cook and Attendant service being the highest-paid positions.

Average Hourly Wage and Median Hourly Wage were very similar across all job types but highly disproportionate in Industry breakdown. What these exceptions indicate is that certain job types were either highly overpaid or underpaid due to either lack of information differentiating factors.

What we hope to achieve with this report is to help employers make informed and accurate decisions on setting wages for hiring workers.





How have we collected this data?

Thanks to our partnership with Upshift, a leading labor marketplace, we are able to collect real-time, supporting data for workers in various industries and positions. These are verified rates being paid today to Upshift workers in a wide variety of positions.

Offering accurate and attractive wages helps fill the applicant pool

As companies begin to compete for a scarce pool of labor, wages are rising quickly and many hourly workers are aware of this and are no longer wary of changing jobs for a better-paid position.

With more transparency on the current market rates, offering **competitive wages and accurate data** is one of the best ways to make sure you can attract enough job candidates.

How to best use the information given in the report

The Wage Report is a resource giving transparency on the wages set by companies in specific markets. Its purpose is to help make informed decisions on setting wages for workers looking for jobs on the market. Accurate wages help keep the labor markets competitive while maximizing worker satisfaction from the positions and minimizing overspending on the employer side.

